

Working-/ Repair Instructions Replace the cover Sport, Cross, Cab, Lite

Document no :


Estimated repair time

Revision:

Released:


04/01/2019

20min



5. Remove the plastic clamps on the backside of the cover and pull out the cover from it's guiding profile








8. Put the second side of the cover in the guiding profiles

9. Grab in the inner side and mount back the plastic clamps in the provided mountings



11. Put in the screws which fixes the cover in the front on both sides

10. Close the zippers and check if all functions working perfectly – Ready!



Thue Groups Active Life, SIMPLIFIED.